

BRIGHTON SERIES TELESCOPING PATIO DOOR





Features and Benefits

- Stacking and pocket configurations
 - Stacking telescoping door systems stack all panels in line with the stack stationary panel when the panels are in the fully-open position; in the stacking configuration, all panels are still visible
 - Pocketed telescoping door systems incorporate a pocket in the wall cavity to conceal all panels when they are in the fully-open position; in the pocketed configuration, all panels are hidden in the pocket
- Single-direction handing; all panels operate either all-left or all-right
- Door jamb width varies depending on the number of panels in the telescoping system
- One panel (pocket only) to eight panel configurations with maximum overall 20'0" frame width
- Main frame head and sill use dark bronze anodized aluminum extrusions
- Folding aluminum nailing fins applied
- Heavy-duty interlock improves air and structural performance
- Panels slide on two tandem, heavy-duty, end-adjustable ball bearing rollers for years of smooth, trouble-free operation

Glazing

- 3/4" tempered insulated glass standard; tinted, obscure, and laminated glass available
- Interior stop glazed with silicone

Interior

- Pine standard, Knotty Alder optional
- Primed and pre-finished interior available

Muntins

- Flat muntin between glass (MBG)
 - 5/8", 3/4", 1"
- Contoured MBG 3/4"
- Simulated divided lite (SDL)
 - Beveled 7/8", 1 1/4", 2"
 - Pyramid 7/8"
- Flat two tone MBG
 - 5/8", 3/4"
- Contoured two tone MBG 3/4"
- Standard and custom muntin patterns and configurations available


Exterior

Doors standard with heavy-duty extruded aluminum cladding. All colors are painted in-house with our highly durable AAMA 2604 standard finish, or upgrade to AAMA 2605 for the most challenging of environments.

11 Popular Colors





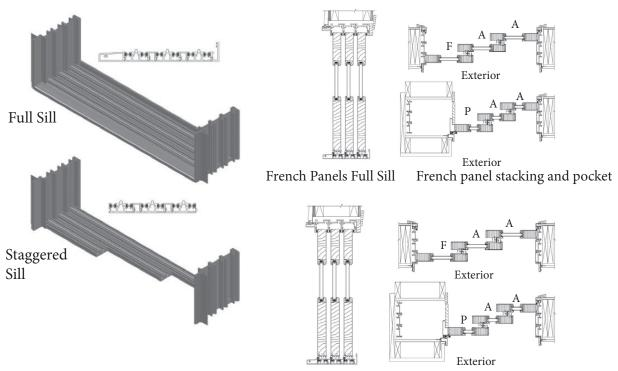


Hardware

- End-adjustable roller system
- Two-point locking gear and keeper
- Flush-mounted handles standard on pocket and stacking door systems; available in oil rubbed bronze, faux bronze, black and brushed nickel finishes
- Flush-mounted handles are standard with a keyed lock
- All panels standard with brushed nickel finger pull located at the edge of the lead operating panel

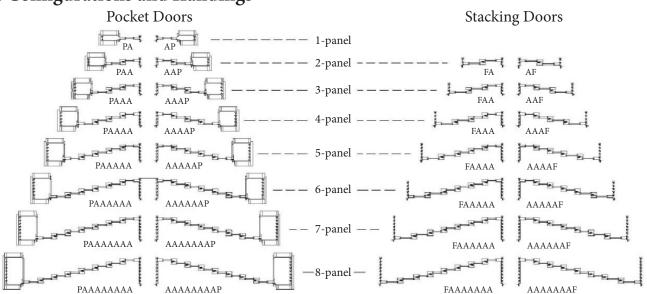
Sill

- Full sill with exterior sill nose and interior riser
- Staggered sill for "flush floor" installation (NOTE: When using the staggered sill option for a flush track application, there is no interior sill riser to prevent the potential of water infiltration through the sill. Therefore, an interior mop zone is recommended when using the staggered sill option.)



Narrow Panels Full Sill Narrow panel stacking and pocket

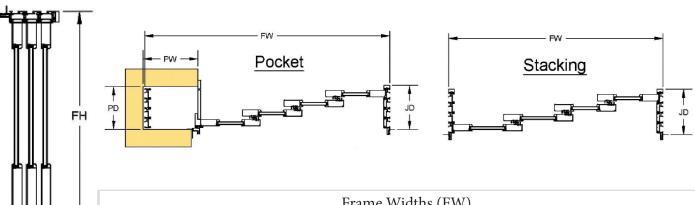
Door Configurations and Handings



Specifications

Panel	Maximum	Maximum	Max. Number	Maximum	Maximum	Panel
Thickness	Panel Width	Panel Height	of Panels	Frame Width	Frame Height	Thickness
1 3/4"	4-0 (47 3/4")	French: 10-0 (116 1/2") Narrow: 8-0 (92 1/2")	8	20-0	10-0 (119 1/8")	Equal to door frame height

Frame and Dimensional Information



	Frame Widths (FW)											
<u> </u>	Fre	French Pocket		French Stacking			Narrow Pocket			Narrow Stacking		
Callout Size	2-6	3-0	4-0	2-6	3-0	4-0	2-6	3-0	4-0	2-6	3-0	4-0
Panel Size	29.75	35.75	47.75	29.75	35.75	47.75	29.75	35.75	47.75	29.75	35.75	47.75
Glass Size	21.25	27.25	39.25	21.25	27.25	39.25	25	31	43	25	31	43
1 Panel	63.625	75.625	99.625	N/A	N/A	N/A	63.625	75.625	99.625	N/A	N/A	N/A
2 Panels	88.688	106.688	142.688	57.063	69.063	93.063	90.688	108.688	144.688	59.063	71.063	95.063
3 Panels	113.75	137.75	185.75	82.125	100.125	136.125	117.75	141.75	189.75	86.125	104.125	140.125
4 Panels	138.813	168.813	228.813	107.188	131.188	179.188	144.813	174.813	234.813	113.188	137.188	185.188
5 Panels	163.875	199.875	271.875	132.25	162.25	222.25	171.875	207.875	279.875	140.25	170.25	230.25
6 Panels	188.938	230.938	N/A	157.313	193.313	N/A	198.938	240.938	N/A	167.313	203.313	N/A
7 Panels	214	262	N/A	182.375	224.375	N/A	226	274	N/A	194.375	236.375	N/A
8 Panels	239.063	N/A	N/A	207.438	N/A	N/A	253.063	N/A	N/A	221.438	N/A	N/A

	Pocket Widths (PW)						Jamb Depth (JD)	Pocket Depth (PD)		
	Fre	ench Poc	ket	Narrow Pocket		cket	Narrow Pocket	Narrow Stacking		
Callout Size	2-6	3-0	4-0	2-6	3-0	4-0		All Types and Sizes		
Panel Size	29.75	35.75	47.75	29.75	35.75	47.75	All Types and Sizes			
Glass Size	21.25	27.25	39.25	25	31	43	, 1			
1 Panel	32.375	38.375	50.375	32.375	38.375	50.375	4.125	3.5		
2 Panels	32.375	38.375	50.375	32.375	38.375	50.375	6.625	6		
3 Panels	32.375	38.375	50.375	32.375	38.375	50.375	9.125	8.5		
4 Panels	32.375	38.375	50.375	32.375	38.375	50.375	11.625	11		
5 Panels	32.375	38.375	50.375	32.375	38.375	50.375	14.125	13.5		
6 Panels	32.375	38.375	N/A	32.375	38.375	N/A	16.625	16		
7 Panels	32.375	38.375	N/A	32.375	38.375	N/A	19.125	18.5		
8 Panels	32.375	N/A	N/A	32.375	N/A	N/A	21.625	21		

	Frame Heights (FH)									
Callout Size	6-8	6-10	8-0	9-0	10-0					
Panel Size	76.5	79.5	92.5	104.5	116.5					
Glass (Narrow)	71.75	74.75	87.75	N/A	N/A					
Glass (French)	64	67	80	92	104					
Frame Height	79.125	82.125	95.125	100.125	119.125					









